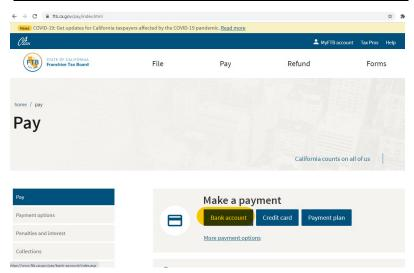
2023 California Estimated Tax - Pay Online - Step by Step Directions

*Note: If married filing jointly, please log in as the "Taxpayer" rather than the "spouse" to ensure ease of payment. The "Taxpayer" is the first name on your return.

Step 1: Choose method of payment: Bank Account (free) or Card Payment (fee)



Step 3: Verify SSN, name, and address

🐠 | Web Pay

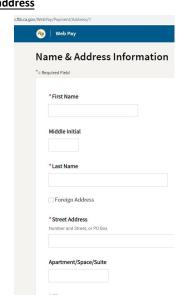
Login for Individuals

* Social Security Number

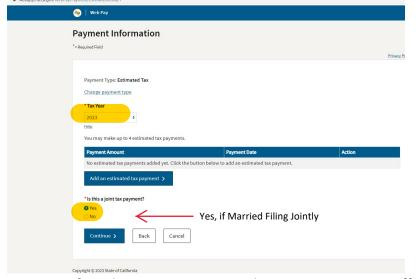
*Type the characters from the picture

If you use Web Pay, do not mail the paper payment voucher.

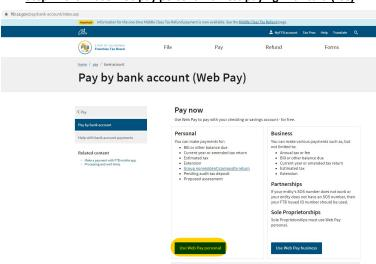
DXCM :



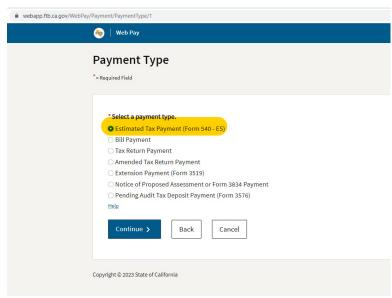
Step 5: Select Tax Year 2023, enter payment amount and date



Step 2: Click "use web pay personal" unless paying with card (fee)



Step 4: Select "Estimated Tax Payment" for payment type



Step 6: Enter your bank account info

	eld		
* Rou	ing Number		
	ers only		
Help			
* Acco	unt Number		
3-17 ch	aracters max		
Help			
* Re-e	nter Account Number		
* Acco	unt Type		
O Ch	ecking		

If you have any questions, please contact Bryce Hufford (bhufford@ffgwealth.com, 415-352-1100x3) or Ben Fookes (bfookes@ffgwealth.com, 208-957-6922x3)